
LAMINATE





Laminate: an innovative all-rounder

When Quick-Step launched in 1990, the brand immediately put laminate flooring on the map. While we have since expanded in wood and vinyl flooring, we have continued to improve our laminate category with even more life-like designs, structures and performance. In 2019, this process has lead us to our brand new Signature collection.

Enter the world of Quick-Step®

The history of Quick-Step is laden with tales of daring entrepreneurship and innovation. Thanks to that rich history, we're not only able to present you with some of the most beautiful flooring on the market, but the strongest as well. We pride ourselves on our dedication to beauty and elegance that is built to last.

"INNOVATION AND MODERNISATION

ARE PART OF THE QUICK-STEP DNA. WE'RE ALWAYS

LOOKING TO MAKE THINGS BETTER,

MORE BEAUTIFUL AND MORE EFFICIENT."

BERNARD THIERS, CEO

We are confident that you'll find a Quick-Step floor to match your own unique vision, a floor that inspires you to get started on that renovation project, a floor that will help turn your house into the home you've always wanted – one plank at a time. And even more, you'll find a floor that will last a lifetime.

IF FINDING THE MOST ENDURING AND ELEGANT FLOOR IS YOUR GOAL, WE'RE HERE TO GUIDE YOU.

From 1960 to 2019



1990

Birth of the Quick-Step brand.

2001

Launch of matching, true-to-nature structures and the V-bevel.

1960

UNILIN is founded.

1997

Uniclic®, a revolutionary glueless click system is introduced.

2004

Quick-Step presents the patina technology: a white oiled surface

2005

Mohawk Industries Inc. (US) acquires the UNILIN Group.

2009

Scratch Guard technology increases scratch resistance up to 10 times (compared to regular laminate floors).

2019

2019

A gamechanger in laminate: Signature.

A collection marked by refinement.

Discover more on p. 10

2007

Quick-Step is the first to bring laminate into the bathroom.

2014

Introduction of Impressive (Ultra):
water-resistant laminate. Structure and
design are pressed into the bevel for a
more realistic look.

Get inspired	9	Quick-Step's Signature collection: redefining the essence of beauty	
		Quick-Step's five trends to watch	16
Discover	19	Bevels create rhythm	20
		Resisting everything, even water	22
		Choose your Laminate floor	24

Collection	31	Signature	NEW	3
		Majestic		3
		Largo		3
		Impressive/Impressive Ultra		3
		Eligna		4
		Elite		4
		Classic		4
		Creo		5
		Impressive Patterns	NEW	5
		Arte		5
		Exquisa		5

Installation	59	Easy installation	60
		Finish in style	62
		Worry-free maintenance	70
		Setting the stage for sustainability	72



THE NEXT GENERATION OF LAMINATE FLOORING

Laurent: "Laminate flooring is part of Quick-Step's DNA. Since the very beginning, our goal has been to create laminate that offers all the advantages of synthetic flooring, but that is undistinguishable from real wood or stone in look and feel. With our new Signature collection, we took Laminate to the next level: we went further than ever before to get all the details right." Katrien: "In terms of design, our new Signature collection is inspired by nature and pure influences, with white and light colours dominating the palette. We were also inspired by the re-emergence of warm naturals and exotic colours from Africa and Latin America. The common thread present in all these floors is an eye for detail and a sense of craftsmanship."

Discover the interior trends gathered by the R&D team on p. 16-17

PERFECT IMPERFECTIONS... INSPIRED BY NATURE

Laurent: "Quick-Step is one of the few flooring brands worldwide with an in-house design team. Taking inspiration from architecture, art, fashion and real life, our expert designers embark on quests to obtain 'perfect originals': pieces of wood or stone that have the right look and feel to serve as a prototype for a flooring board. In some cases, these originals are treated in-house with patina or wax to obtain a specific look."

"Next, we comprehensively scan the original piece of wood, including the design and colour, as well as the complete structure with its cracks, knots and flowers. The result is a huge, virtual 3D model of each piece, which is then refined by the designers. By getting rid of details that are too conspicuous, they craft a perfectly balanced design."



LAURENT MEERSSEMAN



Quick-Step's Signature collection:

"It's always been our goal to create the most beautiful laminate floors.

Signature, our latest collection, is marked by unprecedented levels of

KATRIEN DE VLIEGER. DESIGN MANAGER & LAURENT MEERSSEMAN. R&D DIRECTOR AT QUICK-STEP

redefining the essence of beauty

refinement."





Katrien De Vlieger, Design Manager & Laurent Meersseman, R&D Director at Quick-Step

NEW

Signature: a collection marked by refinement

A NEW STANDARD IN LAMINATE FLOORING

"The Signature collection reflects R&D's commitment to push the boundaries and set a new standard in laminate flooring. What sets Quick-Step apart from other flooring manufacturers is the close collaboration between the design and engineering teams: the first focuses on creating the most beautiful, timeless floors; the second brings the design to life. The new Quick-Step Signature range consists of 18 unique flooring designs marked by unprecedented levels of refinement. Let's take a closer look at a few highlights."





"WE WENT FURTHER

THAN EVER BEFORE TO GET

ALL THE DETAILS RIGHT"

LAURENT MEERSSEMAN

BRUSHED OAK: A SHOWPIECE OF STRUCTURE

Katrien: "Brushed oak fits in perfectly with different interior styles. This floor is based on a brushed European oak sprinkled with a few subtle cracks and knots. The subtle brushed effect really brings out the natural imperfections and gives each plank a soft, rustic character."


Laurent: "The brushed effect really highlights the oak's structure and makes the floor not only look but also feel like real wood. To accomplish this, we developed a new technology to create 64 different depths, on the surface as well as in the bevel – a feature that's unseen in laminate flooring. In addition, the way the light hits these variations in depths creates a subtle difference in gloss levels. The attention to detail is quite astounding and demanded our engineering team to go above and beyond what's possible."





ADD DEPTH TO YOUR INTERIOR

The astoundingly detailed structure consists of 64 different depths, on the surface as well as in the bevel. It makes the floor look and feel exactly like real wood.



CRACKED OAK NATURAL: A NEW TAKE ON THE 'RECLAIMED' LOOK

Katrien: "The originals of our Cracked oak design are planks we found in old train wagons. We sanded them until the wood beneath became visible. As a result, the surface is rather clean but with dark knots and cracks – like splits in the wood – that are very pronounced."

Laurent: "Here, the challenge was to harmonise the smooth, sanded surface with the sharp edges of the cracks. The structure has to be pressed very precisely to obtain the exceptionally sharp edges along the cracks."





REALISTIC CRACKS

The realistic, sharp edges along the cracks are the result of an innovative and very precise pressing technology.

SOFT PATINA OAK: AN ADDED LAYER OF ZEN

Katrien: "Due to its versatility, oak remains as popular as ever. By treating the original planks with a robust patina, imperfections have been softened to create a romantic zen look."

Laurent: "Giving Soft patina oak its authentic, zen look wasn't easy. In fact, we had to completely redevelop our oil patina print technology to ensure that the white oil perfectly highlights the details of the décor and complements the structure of the plank. We had to test several different approaches before we ended up with the right one."

"The subtle and intended imperfections are where this floor really shines. If you look closely, you'll notice touches of matt finish, which give the floor a used look. In addition, the bevel looks distressed and splintered – just like a real wooden floor does."

Discover the complete Signature collection on p. 32-33







PERFECT PATINA EFFECT

The oil patina print technology ensures that the white oil perfectly complements the structure of the plank.

Quick-Step's five trends to watch

"To dream up new and authentic floors, we keep a close eye on the latest trends in architecture and design. Discover the most remarkable insights we've gathered."

KATRIEN DE VLIEGER, DESIGN MANAGER AT QUICK-STEP

PATTERNS

Patterns are making a clear comeback: on wallpaper, fabrics,... but also on your floor. A nostalgic herringbone pattern will turn any room into an eye-catcher.

Impressive Patterns - Chevron oak medium - IPA4160





CONTRAST

Radiating warmth and softness, pastels are here to stay. Add some power with a contrasting colour, like black or combine them with a brighter variation of the same hue. It adds a subtle colour play and originality.

Signature - Painted oak black - SIG4755



WORLD TRAVELLER

The world is our playground – and our home reflects that notion. This interior is inspired by cultures from around the globe. Marked by warm colours and earthly hues of red, orange, terracotta, green plants and lots of textures.

The influence of different journeys is felt throughout.

Signature - Cracked oak natural - SIG4767

IMPERFECT ZEN

This trend is all about subtle rough structures and natural elements. Asymmetry, rawness, simplicity and natural imperfection of the materials create a pure and balanced whole. Go for a mix of untreated wood and other tactile materials in combination with a light colour palette.

Signature - Patina oak grey - SIG4752





RUSTIC CHIC

Deep-grained wood, leather, metal and marble create a rustic chic atmosphere, not only in look, but also in feel. Marked by an unprecedented level of realism, the texture and structure of the floors breathe authenticity. The result is a space where luxurious, classical and rustic elements meet.

Signature - Brushed oak brown - SIG4766



Bevels create rhythm

Each Laminate floor has its own story and unique look and feel. Quick-Step's design team carefully selects the structure, treatment, finishing and bevel to create the overall character. In this way, bevels determine the floor's rhythm and atmosphere.





An effect that gives you the impression of bevels and gives the floor the look of real planks.









MICRO BEVEL ~ Fine, micro-bevelled edges clearly outline the planks.



Resisting everything, even water



Meet the latest generation of laminate floors. Floors that don't just look exceptionally stylish and natural, but that can also take the hustle and bustle of daily life. And above all, they also have a 100% waterproof surface.

DISCOVER OUR COMPLETE COLLECTION OF WATERPROOF SURFACE FLOORS ON P. 24-29





SPILLED A DRINK? DID THE KIDS PLAY WITH WATER?

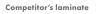
Don't panic: the liquid won't be absorbed by the floor and you can mop it up immediately. Six of our Laminate collections - Signature, Majestic, Impressive (Ultra), Eligna, Classic and Impressive Patterns – are equipped with a water-repellent HydroSeal coating. Cleaning is easier than ever thanks to these floors' water-resistant properties. A completely sealed surface means that bacteria, dirt and even liquids don't stand a chance. They can simply be wiped off with a damp cloth, leaving a clean, hygienic surface. Thanks to these features, Laminate is the ideal floor for your kitchen and hallway. It also makes it the perfect choice for your bathroom. On top of that, Quick-Step offers a warranty of up to 25-years on your new Laminate floor, guaranteeing many years of worry-free pleasure in your home.

Learn more about the water-resistant properties of our floors on www.quick-step.com



Find everything you need for a water-resistant finish of your floor on p. 69







Quick-Step Laminate

Thanks to its unique water-resistant properties, Quick-Step Laminate doesn't absorb any moisture. As a result, the bevel remains as smooth as ever, even after cleaning with large amounts of water.

Choose your Laminate floor



- NEW

Signature

The most refined and water-resistant laminate floor. The unprecedented attention to detail makes your laminate indistinguishable from real wood.

Dimensions:

138 x 21.2 cm

Thickness:

9 mm Pack:

7 planks = 2.048 m²

Bevels:

4 genuine bevels ~

Warranty:

Domestic 25y / Commercial 5y / Wet 10y

Class:

32

Waterproof surface





Majestic

The extra-large format, natural look and water-resistant technology make this floor a perfect choice to create a truly regal interior with a spacious appearance.

Dimensions:

205 x 24 cm

Thickness:

9.5 mm

Pack:

6 planks = 2.952m²

Bevels:

4 genuine bevels ~

Warranty:

Domestic 25y / Commercial 5y / Wet 10y

Class:

32

Vaterproof surface:





Largo

With their extraordinary length of more than two-metres, these planks exude class and quality. The micro bevel adds more depth to your interior.

Dimensions:

205 x 20.5 cm

.

9.5 mmPack:

6 planks = 2.522 m²

Bevels:

4 micro bevels ~

Warranty:

Domestic 25y / Commercial 5y

Class: **32**

UNICLIC -®

Impressive

A collection of medium-sized and water-resistant laminate floors that look and feel exceptionally natural.

Dimension

138 x 19 cm

Pack:

7 planks = 1.835 m²

Bevels:

4 genuine bevels ~

Warranty:

Domestic 25y / Commercial 5y / Wet 10y

Class:

Installation:

Waterproof surface:



Impressive Ultra

Besides the impressive natural look and waterresistant features, Impressive Ultra adds an extra layer of protection that will make your floor last even longer. Ideal for rooms under intensive use.

Dimensions:

138 x 19 cm

Thickness

12 mm Pack:

Pack:

5 planks = 1.311 m²

bevels:

4 genuine bevels ~

wantaniy.

Domestic 25y / Commercial 10y / Wet 10y

Class:

33

n: Waterproof surl









Eligna

Elegant, water-resistant floors with an excellent balance between length and width. The absence of bevels gives your interior a streamlined appearance.

Dimensions:

138 x 15.6 cm

Elite

Elegant planks with a subtle micro bevel to add more depth to your interior.

Dimensio

Thickness:

138 x 15.6 cm

Thickness:

8 mm

Pack:

8 planks = 1.722 m²

Bevels:

0

Warranty

Installation:

Domestic 25y / Commercial 5y / Wet 5y

Class:

32

Waterproof surface:









32

Installation:



Classic

Water-resistant Classic floors offer a balanced combination of colours and styles, blended with a natural look and feel.

Dimensions:

120 x 19 cm

Thickness:

8 mm Pack:

7 planks = 1.596 m²

Bevels

0 or 4 impression bevels —

Warrant

Domestic 25y / Commercial 5y / Wet 5y

Class: **32**

Installation

UNICLIC C

Waterproof surface:

Creo

The 7 mm standard-sized and bevel-less planks provide a streamlined appearance.

Dimensions:

120 x 19 cm

Thickness:

7 mm Pack:

8 planks = 1.824 m²

Bevels:

0

Warranty:

Domestic 20y

Domestic 20

Class: **32**

Installation:





CLASS 32

For residential use. Normal, daily use in ordinary living spaces.

CLASS 33

For commercial use and high traffic residential use. Extra wear-resistant floors for areas with higher usage.

WARRANTY

For more information about the domestic, commercial or wet warranty of the floors go to www.quick-step.com

Let us guide you to the perfect floor

ENTER THE FLOOREXPLORER

With so many flooring options to choose from, making the right decision can be a challenge. With our online FloorExplorer we'll guide you to a selection of floors that match your personal needs and style in just a few steps. Give it a try!

www.quick-step.com

- NEW -

Impressive Patterns

Give free rein to your imagination with these water-resistant patterns.

Dimensions

120 x 39.6 cm



Thickness

8 mm Pack:

4 planks = 1.901 m²

Bevel

2 or 4 genuine bevels ~

Warranty

Domestic 25y / Commercial 5y / Wet 5y

Class:

32

Waterproof surface:





Arte

Large laminate tiles with subtle V-grooves.

Combine the durability of an original tile floor with the practical benefits of laminate.

Dimensions

62.4 x 62.4 cm



Thickness

9.5 mm

Pack:

4 planks = 1.558 m²

Bevels

4 micro bevels ~

Warranty:

Domestic 25y / Commercial 5y

Class:

32

UNICLIC -

Exquisa

An innovative floor with a tactile surface structure. The boards can consists of different tiles.

Dimensions:

122.4 x 40.8 cm



hickness:

8 mm

Pack:

2 planks = 0.999 m²

Bevels

4 micro bevels \sim or 4 genuine bevels \sim

Warranty:

Domestic 25y / Commercial 5y

Class:

32

Installation:









SIZE 138 x 21.2 cm x 9 mm



The most refined and water-resistant laminate floor. The unprecedented attention to detail makes your laminate indistinguishable from real wood.

Read the complete story on p.10



BEIGE VARNISHED OAK

SIG4750

BRUSHED OAK BEIGE



BRUSHED OAK NATURAL

SIG4763



NATURAL

SIG4762

4 GENUINE BEVELS ~



PAINTED OAK WHITE

SIG4753

WHITE PREMIUM OAK

SIG4757



SOFT PATINA OAK

SIG4748

SIG4749



NATURAL VARNISHED OAK CRACKED OAK NATURAL

SIG4767

SIG4764



PATINA OAK BROWN

SIG4751

BRUSHED OAK BROWN


SIG4766



BRUSHED OAK GREY

SIG4765

PATINA OAK GREY SIG4752



PAINTED OAK ROSE

SIG4754



CHIC WALNUT

SIG4761




MERBAU



WAXED OAK BROWN

SIG4756



PAINTED OAK BLACK

SIG4755

Majestic

SIZE 205 x 24 cm x 9.5 mm



The extra-large format, natural look and water-resistant technology make this floor a perfect choice to create a truly regal interior with a spacious appearance.

4 GENUINE BEVELS ~



VALLEY OAK LIGHT BEIGE

MJ3554

DESERT OAK LIGHT NATURAL

MJ3550

WOODLAND OAK BEIGE

MJ3545



Find the floor that matches your personal needs and style with our FloorExplorer at www.quick-step.com



WOODLAND OAK NATURAL

MJ3546



DESERT OAK WARM NATURAL

MJ3551



VALLEY OAK LIGHT BROWN

MJ3555



WOODLAND OAK LIGHT GREY

MJ3547



DESERT OAK BRUSHED GREY

MJ3552



WOODLAND OAK BROWN

MJ3548



DESERT OAK BRUSHED DARK BROWN

MJ3553

Largo

SIZE Largo 205 x 20.5 cm x 9.5 mm

> With their extraordinary length of more than two-metres, these planks exude class and quality. The micro bevel adds more depth to your interior.



WHITE VINTAGE OAK

LPU3985

LONG ISLAND OAK NATURAL

LPU1661



WHITE VARNISHED OAK

LPU1283

CAMBRIDGE OAK NATURAL

LPU1662

4 MICRO BEVELS ~



PACIFIC OAK

LPU1507

Subtle prints on this floor



LIGHT RUSTIC OAK

LPU1396



LONG ISLAND OAK LIGHT

LPU1660



NATURAL VARNISHED OAK

LPU1284



CAMBRIDGE OAK DARK

LPU1664



DOMINICANO OAK GREY

LPU1663



AUTHENTIC OAK

LPU1505



DOMINICANO OAK NATURAL

LPU1622




GREY VINTAGE OAK

LPU3986



NATURAL VARNISHED MERBAU

LPU3988



Impressive Ultra

IMPRESSIVE 138 x 19 cm x 8 mm IMPRESSIVE ULTRA 138 x 19 cm x 12 mm



A collection of medium-sized and water-resistant laminate floors that look and feel exceptionally natural. Impressive Ultra adds an extra layer of protection that will make your floor last longer, even under intensive use.



SOFT OAK GREY NATURAL PINE

IMU3558 IM1860 IMU1860



SANDBLASTED OAK NATURAL

IM1853 IMU1853

4 GENUINE BEVELS ~



WHITE PLANKS

IM1859 IMU1859



PATINA CLASSIC OAK LIGHT



PATINA CLASSIC OAK GREY

IM3560 IMU3560



CLASSIC OAK BEIGE

IM1847 IMU1847



IM3558

WHITE VARNISHED OAK

IM3105 IMU3105



SOFT OAK MEDIUM

IMU1856 IM1856



SOFT OAK NATURAL

IM1855 IMU1855



SOFT OAK LIGHT

IM1854 IMU1854



SAW CUT OAK GREY

IM1858 IMU1858



NATURAL VARNISHED OAK

IM3106 IMU3106



CLASSIC OAK NATURAL

IM1848



SOFT OAK LIGHT BROWN

IM3557



SCRAPED OAK GREY BROWN

IM1850 IMU1850 Impressive – Impressive Ultra







IMU1849

IM1849



IMU3440

MERBAU

IM3440




IMU3439

ESPRESSO WALNUT

IM3439



BURNED PLANKS



Eligna



Elegant, water-resistant floors with an excellent balance between length and width. The absence of bevels gives your interior a streamlined appearance.

O BEVELS



WENGÉ PASSIONATA



ESTATE OAK LIGHT GREY



VENICE OAK LIGHT

SIZE

138 x 15.6 cm x 8 mm

EL1300

EL3573

EL3990



ESTATE OAK WARM GREY

EL3840



NEWCASTLE OAK GREY



EL3580

ESTATE OAK BEIGE

EL3574

O BEVELS



VENICE OAK BEIGE

EL3907

LIGHT GREY VARNISHED OAK WHITE VARNISHED OAK

EL1304



Eligna

EL915



Eligna

NEWCASTLE OAK BROWN

EL3582

43



OILED WALNUT

EL1043



VENICE OAK NATURAL

EL3908

EL896

NATURAL VARNISHED OAK



WHITE OAK LIGHT



VINTAGE OAK NATURAL VARNISHED

EL995



OLD OAK MATT OILED

EL312



METALLIC CÉRUSÉ OAK GOLD

EL3466

Metallic effect



VINTAGE OAK DARK VARNISHED

EL1001



MERBAU

EL996



NEWCASTLE OAK DARK

EL3581

Elite SIZE 138 x 15.6 cm x 8 mm

Elegant planks with a subtle micro bevel to add more depth to your interior.





LIGHT GREY VARNISHED OAK

UE1304

WORN LIGHT OAK



WHITE OAK LIGHT

UE1491



OLD OAK LIGHT GREY

UE1406



OLD WHITE OAK NATURAL

UE1493



WHITE OAK MEDIUM

UE1492



OLD WHITE OAK DARK

UE1496



OLD OAK GREY

UE1388



Classic SIZE 120 x 19 cm x 8 mm



Water-resistant Classic floors offer a balanced combination of colours and styles, blended with a natural look and feel.

O BEVELS



RECLAIMED WHITE PATINA OAK

CL1653

 \blacksquare \blacktriangleright \blacktriangle \bullet



CLM3185



MIDSUMMER OAK

 China

India

Southeast Asia

▲ Africa

Middle East



GOLDEN OAK

CL2259



MERBAU

L

 \blacksquare \blacksquare \bot \bot \bot

LAPACHO

CL2127

ACACIA



WINDSOR OAK



TEAK

CL3442



WALNUT

CL3441 ■ I → ▲ ●



WALNUT, 3 STRIP

CL1791



BLEACHED WHITE OAK

OLD OAK LIGHT GREY



HAVANNA OAK NATURAL

CLM1655



HAVANNA OAK NATURAL WITH SAW CUTS

MIDNIGHT OAK NATURAL

CLM1487



CLM1659



OLD OAK NATURAL MOONLIGHT OAK NATURAL

CLM1381



LIGHT GREY OILED OAK

CLM1294 \blacksquare \blacktriangleright \blacktriangle \bullet





India

Southeast Asia

▲ Africa

Middle East



MIDNIGHT OAK BROWN

CLM1488 \blacksquare \blacktriangleright \blacktriangle \bullet



OLD OAK GREY

CLM1382



OLD OAK DARK

CLM1383 \blacksquare \blacktriangleright \blacktriangle \bullet

SIZE Creo 120 x 19 cm x 7 mm

> The 7 mm standard-sized and bevel-less planks provide a streamlined appearance.

O BEVELS



CHARLOTTE OAK WHITE

CHARLOTTE OAK BROWN

VIRGINIA OAK NATURAL

CR3178

CR3177

CR3182



TENNESSEE OAK GREY


CR3181

CR3179





CR3180





LOUISIANA OAK NATURAL

CR3176



VIRGINIA OAK BROWN

CR3183

PATTERN 1

2 GENUINE BEVELS ✓

Impressive Patterns

SIZE 120 x 39.6 cm x 8 mm



Give free rein to your imagination with these water-resistant patterns.





IPA4159



IPA4160

CHEVRON OAK NATURAL

IPA4161



CHEVRON OAK BROWN

IPA4162

CHEVRON OAK LIGHT GREY



PATTERN 2 4 GENUINE BEVELS ~



ROYAL OAK NATURAL

IPA4142

ROYAL OAK DARK BROWN

IPA4145



ROYAL OAK GREY

IPA4141

Arte 51ZE 62.4 x 62.4 cm x 9.5 mm

Large laminate tiles with subtle V-grooves. Combine the durability of an original tile floor with the practical benefits of laminate.



POLISHED CONCRETE DARK

UF1247



VERSAILLES WHITE OILED

UF1248



VERSAILLES LIGHT

UF1155

4 MICRO BEVELS ~



MARBLE CARRARA

LEATHER TILE LIGHT

UF1400


UF1401



LEATHER TILE DARK

UF1402

POLISHED CONCRETE NATURAL UF1246



4 MICRO BEVELS --

Exquisa SIZE 122.4 x 40.8 cm x 8 mm

> An innovative floor with a tactile surface structure. The boards can consist of different tiles.

4 MICRO BEVELS ~



TIVOLI TRAVERTINE

EXQ1556



SLATE DARK

EXQ1552



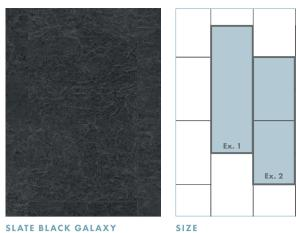
SLATE BLACK

EXQ1550



EXQ1557

Example 1



SIZE

Ex.1: 1 plank = 1tile: 122.4 x 40.8 cm x 8 mm Ex.2: 1 plank = 2 tiles: 61.2 x 40.8 cm x 8 mm

4 GENUINE BEVELS ✓



CERAMIC WHITE

EXQ1553



CERAMIC LIGHT

EXQ1551

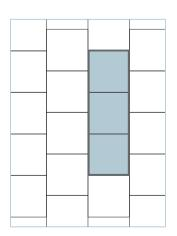
Example 2

EXQ1554



CERAMIC DARK

EXQ1555

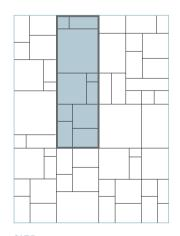


SIZE

1 plank: 122.4 x 40.8 cm x 8 mm

1 tile: 40.8 x 40.8 cm x 8 mm





SIZE

1 plank: 122.4 x 40.8 cm x 8 mm 1 tile: multipattern



Easy installation

The perfect underlay

Choosing the right underlay is essential for the final look, quality and comfort of your new laminate floor. Moreover, Quick-Step's easy-to-install underlays are compatible with floor heating and provide:

- excellent acoustic and thermal insulation;
- a stable base for the Uniclic® and Uniclic® Multifit systems;
- protection from rising damp.

Find out which one of our five underlays is the best choice for your project.

Quick•Step® underlays



SILENT WALK

Thickness: 2 mm

Roll: 7 m²

The ideal underlay for rooms with heavy traffic (living room, hallway, etc.). Offers optimal noise reduction and the best efficiency with floor heating.



Roll: 15 m²

UNISOUNI

Thickness: 2 mm

Great all-round underlay for rooms with frequent traffic (living room, hallway, kitchen, etc.).



BASIC PLUS

nickness: 2 mm

Roll: 15 m²/60 m²

Good all-round underlay for rooms with less traffic (attic, home office, etc.).



TRANSITSOUND

Thickness: 2 mm

Roll: 15 m

Ideal noise-reducing underlay for upper floor rooms and apartments.



THERMOLEVEL

ness: 5 mm

Ideal for irregular subfloors. Provides additional insulation. Not compatible with floor heating.

Installation tools



ADHESIVE TAPE

Roll: 50 m

Attach your underlay for a moisture-proof underlay installation.



INSTALLATION SET

Tapping block: to easily click planks together.

Cramp iron: to click planks together in hard-to-reach places. Spacers: to provide an expansion joint
(8 to 10 mm) between walls and floor.

HAS A MAJOR IMPACT ON
THE FINAL LOOK, QUALITY AND
ACOUSTICS OF YOUR FLOOR.

Finish in style

Why choose Quick•Step® skirtings and profiles?

PERFECTLY MATCHING COLOURS

Our skirtings and profiles perfectly match the colour of every floor.

SCRATCH-RESISTANT TOP LAYER

Quick-Step skirtings and profiles are scratch-resistant and protected against everyday wear and tear.

QUICK-STEP® WARRANTY

They come with the same warranty as the floors.

Skirtings



STANDARD SKIRTING

240 x 1.2 x 5.8 cm Installation method: One4All Glue or Clips

Adjustable in height (4 or 5.8 cm). Use the included plugs (per 6 pieces of skirting) to connect skirtings, and also at the corners. Plugs are also available separately (NEPLUG).



LARGO SKIRTING

240 x 1.4 x 10 cm Installation method: One4All Glue or Track

Includes space to hide cables. Only for Largo floors.



PARQUET SKIRTING BOARD

240 x 1.4 x 7.7 cm Installation method: One4All Glue or Track

Includes space to hide cables. Use plugs (NEPLUG) to connect skirtings, also along the corners. To be ordered separately.



240 x 1.7 x 1.7 cm Installation method: One4All Glue

Paintable skirtings

Paintable skirtings with Incizo® technology are easily cut to fit the desired height (thanks to the preapplied cuts). Once they are fitted, you can paint them or just



SHAPE 1



SHAPE 2

240 x 1.6 x 16 cm Installation method: One4All Glue

Can be used in two shapes for more decorative freedom.

Adjustable in height (use the Incizo® knife): 5 heights possible between 2.5 cm and 13.4 cm.



OGEE PAINTABLE SKIRTING



SHAPE 1



SHAPE 2

Can be used in two shapes for more decorative freedom.

Adjustable in height (use the Incizo $^\circ$ knife): 4 heights possible between 2 cm and 14 cm.



COVER PAINTABLE SKIRTING

240 x 1.6 x 12.9 cm Installation method: One4All Glue

240 x 1.6 x 16 cm Installation method: One4All Glue

Adjustable in height: 4 heights possible between 6.8 cm and 12.9 cm.



WATER-RESISTANT PAINTABLE SKIRTING

200 x 1.2 x 5.8 cm Installation method: One4All Glue



PAINTABLE SKIRTING

240 x 1.4 x 4 cm Installation method: One4All Glue

Also available in a flexible version (QSFLEXSKR) to finish your entire space in the same style.



FLEXIBLE PAINTABLE SKIRTING

Installation method: Glue

Can be cut to the desired length.



ONE4ALL GLUE

290 ml

One tube glues 15 m of skirtings.



PILIG

24 connections for inside and outside corners

Only for standard and parquet skirtings.



TRACK

240 x 0.8 x 2.7 cm

Secure the track to the wall with screws or the One4All glue and click the skirtings in place.




CLIPS

1 pack: 50 clips

Place one clip every 0.5 m along the wall and click the skirtings to the clips. Not compatible with 12 mm floors.

MOISTURE-PROOF FINISHING TOOLS:
USE OUR HYDROKIT AND PE FOAM FOR A
100% WATER-RESISTANT FINISH.

Discover more on p. 69



 $Finish your floor with our skirtings \ and \ Incizo^{@} \ profile, \ available \ in \ perfectly \ matching \ colours.$

Profiles

Incizo® profile: 1 profile, 5 applications

Quick-Step's Incizo® profile is a multifunctional finishing tool that can be used to finish your floor and stairs in matching colours. Simply cut the Incizo® basic profile to desired shape with the supplied Incizo® knife.

INCIZO® PROFILE

215 x 4.8 x 1.3 cm

Contents: 1 Incizo® profile, 1 Incizo® knife, 1 plastic rail.



Connect two floors of different heights.





APPLICATION 2


Connect two floors of the same height.





APPLICATION 3

Finish your floor along walls or windows.





APPLICATION 4

Create a nice transition between your Laminate floor and other flooring types.





APPLICATION 5

The Incizo® profile also allows you to finish your stairs in the flooring design of your choice. For this application you need the Incizo® profile and an aluminium sub-profile.



INCIZO® ALUMINIUM SUB-PROFILE FOR STAIRS

 $215 \times 7.1 \times 2.0$ cm



Metal profiles



METAL INCIZO® PROFILE

270 x 4.74 x 1.14 cm

Contents: 1 Incizo® profile, 1 handle, 1 plastic rail.

Silver profile also available in size 93 cm x 4.74 cm x

1.14 cm. Not compatible with 12 mm floors.



MULTIFUNCTIONAL PROFILE

186 x 4.7 x 1 c

To bridge height differences up to 12.3 mm.

Finishing tools



KIT

310 m

Fill up the space between skirtings and floor. Available in matching colours.

Average usage: 1 tube per 30 m² room.



PIPE COVERS

2 ncs/pack

Properly finish pipes and heating elements. Available in inside diameter size 15 mm and 22 mm.



DOORMAT

Frame: 79 x 47.8 cm Doormat: 74.6 x 43.4 x 0.9 cm

An elegant way to prevent dust and dirt from entering.





Use our Hydrokit and PE foam for a 100% water-resistant finish and get an additional 10-year warranty on residential installation in damp spaces. Compatible with Signature, Majestic, Impressive (Ultra), Eligna, Classic and Impressive Patterns.





HYDROKIT

310 ml

Transparent silicone for an invisible and water-resistant skirting and profile finish.

Average use: 15m/tube.



PE FOAM

20 times 1 m x 10 mm

NEFOAMSTRIP20

Fill up expansion joints with this waterproof solution for skirtings and profiles.

To be used in combination with the Hydrokit.

70

Worry-free maintenance

EASY MAINTENANCE FOR MAXIMUM VALUE

Quick-Step cleaning products are specifically developed for our floors. They cleanse the surface thoroughly and safeguard its original appearance to maximise that 'new floor' experience.

For detailed maintenance instructions, visit www.quick-step.com

Maintenance



CLEANING PRODUCT 2.5 L

Average usage: 37 cleaning sessions.

QSCLEANING1000

CLEANING PRODUCT 1L

Average usage: 15 cleaning sessions.



LEANING KIT

Mop holder with water tank and handy lever to easily moisten and mop your floor. Also includes a cleanable microfibre mop and one-litre of Quick-Step cleaning product.



CLEANABLE MICROFIBRE MOP



REPAIR KIT

Easily repair light damage in the original colour. It assures that your floor is protected again. Find detailed instructions at www.quick-step.com



Setting the stage for sustainability

Everyday, UNILIN – the company behind Quick-Step – pushes the boundaries of what it means to be a flooring brand. Apart from making our floors as beautiful and enduring as possible, we also strive to make them as sustainable as possible, and to minimise our ecological impact in every way we can. Just like you, we are convinced that a world of beauty is a world where we respect and treasure our natural resources.

"Sustainability has become indispensable for doing business.

That's why we strive to make our floors as sustainable as possible."

TINO MULLE, CHIEF SUSTAINABILITY OFFICER AT UNILIN

This means we're not just mindful of how we source our raw materials, but also how we provide energy for production. In many UNILIN factories, end-of-life wood waste is the primary energy source.

NO TREES WERE HARMED IN THIS PRODUCTION PROCESS

Did you know our laminate floors are entirely made from residues of the forestry and wood industry? By using leftover materials to create a new product, we actively lower the amount of carbon dioxide that's released into the atmosphere. In fact, no tree is felled to create your new dream floor.

All our Laminate floors are also Ecolabel stamped. This means they adhere to the most stringent EU rules for indoor air quality, raw materials quality and sourcing, and workers health & safety.



THE CREDENTIALS OF OUR FLOORING

To provide you with maximum value, Quick-Step Laminate floors adhere to the most stringent quality and sustainability labels.



EU ECOLABEL

A label of environmental excellence awarded to products and services meeting high environmental standards throughout their lifecycle: from raw material extraction to production, distribution, use in your home and disposal at end-of-life.



M 1

The lowest possible emission class, indicating that our floors don't emit any toxic substances and thus require no extra ventilation. It also means our products are



A+

Best accreditation for indoor air quality.



NORDIC ECOLABEL

The official sustainability ecolabel for the Nordic



PEFC

An internationally recognised label that ensures that the wood we use in our flooring comes from sustainable managed forests.



EPD AVAILALBLE

An independently verified and registered document that communicates transparent and comparable information about the lifecycle environmental impact of products.



A MEMBER OF THE EPLF

European Producers of Laminate Flooring.




LEE

Globally applied building classification programme for low-emission products.



SINGAPORE GREENLABEL

A seal of endorsement on environmentally-friendly claims to prevent the abuse of green-washing.





Quick • Step® is a quality product produced by UNILIN bvba – division Flooring, Ooigemstraat 3, B-8710 Wielsbeke, Belgium, Europe. Product images may differ from actual product. The availability of products, or the products themselves, may change at any time without notice. Content © 2019-2020 by UNILIN bvba – division Flooring. All rights reserved. The contents of this brochure may not be reproduced in whole or in part without prior written permission from the publisher. 019 115 01 - Z4B - EN.

Coverphoto: SIG4754

FOLLOW US ON

- f www.facebook.com/QuickStepFloors
- www.youtube.com/quickstepfloor
- www.pinterest.com/quickstepfloor
- @QuickStepFloor